J. Parker Hardware

Door & Window Hardware

Providing quality products to fit and protect quality doors and windows is a watchword at S.Parker. Cam sash locks for metal and wood windows, window bolts to secure a window partway open, sliding window locks for the same purpose, and window pins to allow flexible part-open security start the list, which continues with sash fasteners for double and single hung windows, keyed cam action sash locks, wedge window locks, and ventilating window locks. Sash lifts ease opening and hinged window locks keep upper or lower sashes from being opened.

Door security is aided with flip door locks that work without keys, patio door locks, and thumb screw sliders that work on both doors and windows. Quality door knockers in Colonial style continue on to door knockers with viewers, and nameplates, and then door hardware moves to door interviewers, with and without knockers, and adapter plates for the viewers. Viewers with chimes are also available, as are wide angle and super wide angle viewers. Patio bar guards and cabin door hooks provide more security, and S.Parker's wide range of door chain bolts, fasteners and keyed chain door locks reduce unauthorized entry.


The S.Parker swing door guard allows checking of visitors through a 4" opening to back up locksets, while hinge pin door closers make sure the door closes when someone passes through. Door chain alarms warn of forced entry attempts so there's time to call the police. Door chain alarms with key-locked chains are even more secure and have the same piercing alarm.





Solid Brass Letter Slot

The S. Parker Solid Brass Letter Slot comes in polished and antique brass finishes, and with a choice of front flaps and a back trim frame or with front and back flaps. Also available is a front flap only model. Overall size is $3" \times 10"$, with a slot of $1\frac{1}{2}" \times 7\frac{1}{2}"$.



Product #	Description	
Front Flap and Back Trim Frame		
	Polished Solid BrassAntique Solid Brass	

Product #	Description
No Springs on B	ack Front Flap Only
356 FPSAB	Antique Solid Brass

J. Parker Hardware of District J. Parker Hardware





Door Knob Bumper

S. Parker's 636 series offers solid brass material, with a soft door knob bumper to reduce impact. Overall, the base is $2\frac{1}{4}$ " in diameter, and the bumper projects $\frac{3}{4}$ " from the wall. The regular unit attaches to the wall with a screw, but 636U TAPE is a self stick base model, 1%" in diameter with a $\frac{7}{8}$ " concave projection.

Product #	Description		
Convex Project	Convex Projection Shape		
	Polished Solid Brass Dull Chrome Finish over Solid Brass Aluminum		
Concave Projection Shape			
636U PB 636U AL	Polished Solid Brass Aluminum		

636U TAPE.....Self Stick All Rubber No Metal Collar



Covered Chain Door Stop

S. Parker's heavy duty 1631 series of covered steel chain door stops come in two finishes and four sizes, and are designed for heavy duty commercial use. Top quality stopping and cushioning effects, use strong compression springs to maintain those qualities. The vinyl cover protects door surfaces. The chain door stops are complete with solid brass mounting plates.

Product #	Description
1631 PB25 1631 PB30 1631 PB39 1631 DCH20 1631 DCH25	25-1/2" Dull Chrome 30-1/2" Dull Chrome

Solid Brass Door Armor

S. Parker's Door Armor is available in a polished brass finish. Easy installation. Solid brass door armor is for use on 13/4" thick doors with 23/4" backset.



12120



Product #	Description
12120	Polished Brass w/Screws Clamshell Pack 4" x 41/2" (For Deadbolt)
12125	Polished Brass w/Screws Clamshell Pack 4" x 9" (for Entry)



High Dome Door Stop

S. Parker 13H High Dome Door Stops are Type FF-H-111B-1330AE, and are 1%" high, with a 2" diameter base. They require ½" of under-door clearance. They have aluminum, polished brass or dull chrome finishes. Some are made of solid brass material.

Product #	Description
	Aluminum Finish Polished Brass Finish on Solid Brass Dull Chrome Finish on Solid Brass



Low Dome Door Stop

S. Parker's low dome door stops solve door clearance problems. These Type FF-H-11B-1130E door stops are 1" high with a 2" base diameter. Required under-door clearance is only ½". Some are solid brass material and they come in aluminum, polished brass or dull chrome finishes.

Product #	Description
13S AL 13S PB 13S DCH	Polished Brass



Floor Style Door Stop

Floor style door stops, without hooks, come in two finishes, with bases designed to be installed on concrete or wood. The door stops are 3" high, with a $2\frac{1}{2}$ " base. The non-aluminum finish models are solid brass, while the aluminum finish models are aluminum.

Product #	Description		
For Wood Surfaces	es For Concrete or Tile Surfaces		
	237PBPolishe 237SDCHDull Ch		

Use "S" items for concrete or tile surfaces. Use Non "S" items for wood surfaces.





Floor Style Door Stop and Holder

S. Parker floor mount door stop and holder units are 3%" high, with a 2%" diameter base. The non-aluminum finish models are solid brass, while the aluminum finish models are aluminum.

Product #	Product #	Description
For Wood Surfaces	For Concrete or	Tile Surfaces
336SPB		Polished Brass
336DCH	336SDCH	Dull Chrome
336AL	336AL	Aluminum

Use "S" items for concrete or tile surfaces. Use Non "S" items for wood surfaces.



L Type Door Stop

The S. Parker L type door stops are easily installed, and take very little space. Overall height is 1% and projection from the back edge is only 1". The 21330 model is brass plated, and carded, and the model 37 is poly bagged and brass plated.

Product #	Description
21332 37	Brass Plated Carded 1 per card Brass Plated 2 per card Brass Plated Poly Bag Rubber Tips for 37, 38, 39



Wall Door Stop

The S. Parker wall stop serves to prevent damage to wall and door when the door is opened forcefully. The door stops have a 3½" projection, and a 2½" diameter base. The non-aluminum finish models are solid brass, while the aluminum finish models are aluminum.

Product #	Product #	Description
For Wood Surfaces	For Concrete or	Γile Surfaces
238XPB	238XSPB	Polished Brass
238XDCH	238XSDCH	Dull Chrome
	238XSAL	Aluminum
238XPCH	238XSPCH	Polished Chrome

Use "S" items for concrete or tile surfaces. Use Non "S" items for wood surfaces.





Door Stop and Holder

Door stops and holders come with hooks, and are designed to work best with the specified floor material—wood, or concrete or tile. Projections are $3\frac{1}{2}$ ", and the bases are $2\frac{1}{2}$ " in diameter. The non-aluminum finish models are solid brass, while the aluminum finish models are aluminum. This S. Parker door stop with holder has a shorter $2\frac{1}{2}$ " projection from the wall for places were space is a problem. The base is $2\frac{1}{2}$ " in diameter.

Product #	Product #	Description
3-1/2" Projection		
For Wood Surfaces	For Concrete or 1	Tile Surfaces
	238SPB	Polished Brass
	238SDCH	Dull Chrome
	238SPCH	Polished Chrome
238AL	238SAL	Aluminum
Use "S" items for o	for wood surface	es.
2-1/2" Projection -	For Wood Surfa	ces Only
0238AL		Aluminum



Rigid Door Stop

The rigid door stop mounts on the wall or baseboard, quickly and easily. It is made out of cast alloy with a 3" projection to keep the door knob from striking the wall. The BIN pack door stops come with UPC.

Product #	Description
21232	Brass Plated 1 per CardBrass Plated 2 per CardBrass Plated Poly Bag with UPCZinc Plated Poly BagBrass Plated Bin Pack 200 Per Bin with UPCOil Rubbed Bronze Bin Pack 200 Per Bin w/ UPCSatin Nickel Bin Pack 200 Per Bin with UPC
Rubber Tips	

38RT......Rubber Tips for 37, 38, 39

Spring Door Stop

This door stop model has a spring wound shank, and is cast alloy, with a 3" projection. The 39 series is plated with a plastic base. The BIN pack spring door stops come with a metal base and come in a bin pack of 200 with UPC



Product #	Description
39 BP	Brass Plated with Plastic Base
21530P	Brass Plated Metal Base Poly Bag with UPC
21530	Brass Plated Metal Base Carded
	Brass Plated Metal Base 2 per Card
BIN 21530	Brass Plated 200 per Bin with Metal Base
	Oil Rubbed Bronze 200 per Bin with Metal Base
	Satin Nickel 200 per Bin with Metal Base
38 RT	Rubber Tips for 37, 38, 39

Heavy Duty Spring Door Stop


The S. Parker heavy duty spring cone wound door stop softens door impact, and comes in plated brass, with a 3" projection.



Product #	Description
42 BP	.Brass Plated

Cast Iron Door Stop

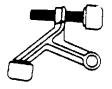
This immensely sturdy door stop is of cast iron, and has a 3%" projection. The 40 BP is brass plated and the 40 NP is nickel plated



Product #	Description
	Brass Plated
	Brass Plated Nickel Plated

Hinge Pin Door Stop

The S. Parker hinge pin door stop is brass plated or satin nickel, and attaches quickly to most hinge pins.



Product #	Description
21430	Brass Plated 100 per Bin with UPC Brass Plated Carded Brass Plated Poly Bag with UPC Satin Nickel 100 per Bin with UPC

8" Heavy Duty UL Surface Bolts

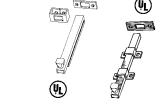
Used for swinging or sliding doors, including steel fire doors. All solid steel construction. The throw on either bolt is a minimum of 1". Choose from concealed or exposed screw styles. Easy to install, complete with mounting hardware. Available boxed.

8" Concealed Screw UL Surface Bolt

The mounting screws are totally concealed for extra security. It is jimmy resistant. A mortise strike is included for the top of a jam or reverse beveled door.

8" UL Surface Mounted Bolt with Exposed Screws

The mounting screws are exposed. A strong tension spring holds bolt in place. The spring design lets the bolts slide easily to the locked or unlocked position.



Description

Heavy	Duty I	11 91	rfaca	Rolte

Product #

2095 ZP8"	Zinc Plated with Concealed Screws
2095 DCH8"	Dull Chrome Plated with Concealed Screws
2096 ZP8"	Zinc Plated with Exposed Screws

Surface and Flush Bolts

UL and Other Lever Flush Bolts

Lever flush bolts with 12" rods (UL 197 series) are UL listed and meet ANSI A115.4 specifications. The 1 "x 6¾" long bolts come in polished brass, dull chrome and oil rubbed bronze finishes. S. Parker 197 series lever flush bolts have 12" rods, and are 1" x 6¾", and come in aluminum, brass plated and bronze finishes. These are type FF-H-111B-1045 bolts.



Product #	Description
1" x 6-3/4" UL Listed UL197 PB	Dull Chrome
197 AL	Brass Plated

Lever Flush Bolts with Rounded Corners

S. Parker R198 series lever flush bolts have 12" rods, and rounded corners. The bolts are $^{15}/_{16}$ " wide x $5^{5}/_{8}$ " long. With either a $^{1}/_{8}$ " or $^{1}/_{4}$ " offset, the bolts are available in aluminum and duranodic finishes, for installation on aluminum storefront doors.



Product #	Description	
R198 ALQ	Aluminum 1/4" Offset	with Radius Corners
R198 ALE	Aluminum 1/8" Offset	with Radius Corners
R198 DURQ	Duranodic 1/4" Offset	with Radius Corners
R198 DURE	Duranodic 1/8" Offset	with Radius Corners